



Two ranges of 6-CNC axis robots For IMM from 20T to 5000 T



Sepro is innovating and offering two complementary ranges of 6-axis robots:

- The Sepro-Stäubli range for equipping IMM from 20 to 1300 T
- The Sepro-Yaskawa range for equipping IMM from 20 to 5000 T

Both these ranges use the Visual control platform which allows easy and equal programming of 3, 5 or 6-axis robots and provides access to Sepro Service worldwide.

The Visual control of 6X robots can be implemented in the control system of the injection molding machines from manufacturers who cooperate with Sepro by means of Agile Integration.

EXPERIENCE FULL CONTROL

POLYARTICULATED 6-AXIS ROBOT OR CARTESIAN 5-AXIS ROBOT, THE CHOICE OF ADDITIONAL ROBOT FOR ALL SIZES OF INJECTION MOLDING MACHINES

6X Visual is a range of polyarticulated robots with 6 CNC axes that are simple to program thanks to Visual 3, especially designed for all your injection molding applications.

5X Line and 7X Line are Cartesian robots with 5 CNC axes made for complex applications and are easily operated with Visual 3. The 5-axis robots are Sepro design and equipped with R1 + R2 rotation from the Stäubli 6-axis robots.

Sepro is expanding the range of robotics in the plastics industry with original and unique alliances that offer a winning choice by proposing two additional 6X Visual ranges:

- With Stäubli polyarticulated robots for equipping 20 to 1300 tonne injection molding machines and marketed under the Sepro-Stäubli brand.
- With Yaskawa Motoman polyarticulated robots for equipping 20 to 5000 tonne injection molding machines and marketed under the Sepro-Yaskawa brand.



THE POWER OF A 6-AXIS POLYARTICULATED ARM AND THE SEPRO VISUAL 3 CONTROL PLATFORM

6X VISUAL is the power of a 6-axis polyarticulated arm and the Sepro Visual 3 control platform. 6X Visual are 6-axis polyarticulated robots, designed to equip your injection molding machines and/or post processing parts outside of the IMM.

6X Visual are 11 sizes of versatile robots to meet the specific needs of the plastics industry.

For simple unloading or complex path tracking applications, implementing the polyarticulated 6-axis is as easy and quick as for a 3-axis, thanks to the power and ease of Visual 3.

These robots are used for unloading directly from the IMM or on peripherals for post processing of plastic parts.

SEPRO INTEGRATION

Sepro-Stäubli and Sepro-Yaskawa 6X Visual robots have Sepro plug and play integration with the Visual 3. Vacuum and pressurized pneumatic circuits and digital inputs and outputs are available on the end of arm connectors.

The EUROMAP 67 interface is standard.

A fast mechanical Sepro interface is offered as an option.

Integrated in automation projects by the Solution by Sepro team, 6X Visual robots enable expansion of the perimeter of automation around injection molding machines.







6X AND VISUAL 3, THE PERFECT COMBINATION FOR A UNIVERSAL, AUTOMATION SOLUTION

- The speed and precision of Stäubli articulated arms for the most complex applications.
- O Easy programming and use thanks to the Visual 3 control system.
- For Sepro customers already familiar with the Visual environment, a short training course is sufficient to use an installation with a polyarticulated robot from the 6X Visual range.



THE ASSURANCE OF HIGH PERFORMANCE AND SIMPLICITY!



High Performance

The standard Path Tracking function can be used to demold undercut parts following curved paths, or flame treat parts.

Thanks to the fast 20 ms PLC function, you can check intelligent peripheral systems, including external CNC axes.

Use the Software pack on your PC to create, edit and manage your programs in a Windows environment.

The Digital vacuum switch is available as standard on Visual 3 to program and save your part grip settings for each mold.



Consult the online documentation in full screen mode at any time.

Transfer information from one team to another using the notepad function.

Thanks to the USB key, operators, setters, programmers and maintenance staff have direct access to the relevant data.

Troubleshooting assistance from Sepro's Hotline: with the USB key, download and send the relevant information via internet for remote assistance.




Really Simple - It's so easy

- See what you're creating in 3D: with the Simple Pick-and-Place module, create your cycle by answering the questions the system asks you and see the result immediately in 3D on the video.
- O When fine-tuning, the Joystick makes delicate settings in the mold possible.





SEPRO-STÄUBLI - HIGH END TECHNOLOGY 6X-60 - 6X-90 - 6X-160 - 6X-200



	0 \ -0 U		
Mold clamping force - Indication	20 - 100 T		
Version	6X-60	6X-60L	
Maximum load (kg)	9	5	
Nominal load (kg)	3,5	2	
Radius of action (mm)	670 920		
Repeatability (ISO9283)	+/- 0,02	+/- 0,03	
Protection category (*arm/wrist)	IP65 / IP67		
Work zone (°) / Max speed (°/s)			
Axis 1	+/- 180 / 435		
Axis 2	+/-127,5/410	+/- 127,5/385	
Axis 3	+/-142,5/540	+/-152,5/500	
Axis 4	+/- 270/995		
Axis 5	+132,5 - 122,5/1065		
Axis 6	+/- 270/1445		
Type of installation			
Side Entry Ground	✓		
Side Entry Ceiling (1)	✓		
Floor-standing control cabine	✓		
Path tracking	✓		
VISUAL 3 control system	✓		

4X-40

(1) Contact Sepro



Fast and precise robots with a compact geometry that is suited to restricted spaces. They are especially good for short cycle times including many operations or applications requiring high precision.

They are small and medium-sized arms designed with a closed and naturally clean structure (ISO 5 & IP 65) adapted to clean room applications for the medical and electronic industries.

Two possible installations:

- O Ceiling mounting to take up less floor space,
- O Floor installation, next to the IMM to work with the peripherals.



6	X	_(9	0

80 - 200 T			
6X-90L	6X-90XL		
15	9		
6	5		
1200	1450		
+/- 0,035	+/- 0,04		
IP65 / IP67			
+/- 180/400			
+147,5 -130/390	+147,5 -130/350		
+/- 145/420	+/- 145/410		
+/- 270/540			
+140 -115/475			
+/- 270	0/760		
✓			
✓			
√			
✓			
✓			

6X-160

150 - 500 T			
6X-160	6X-160L		
34	28		
20	14		
1 <i>7</i> 10	2010		
+/- 0,05	+/- 0,05		
IP65 /	/ IP67		
+/- 160	0/200		
+/- 137,5/200			
+/- 150/255			
+/- 270/315			
+120 - 1	105/60		
+/- 270/870			
✓	,		
✓			
√	•		
√	,		
~			


6X-200

O/ 200			
500 - 1300 T			
6X-200	6X-200L		
130*	80*		
100* 60*			
2194	2594		
+/- 0,06	+/- 0,1		
IP65 /	/ IP67		
+/- 180	0/160		
+/- 120 -115/160			
+145 -140/160			
+/- 270/260			
+/- 120/260			
+/- 270/400			
✓			
✓			
✓			
√			
✓			



SEPRO-YASKAWA - THE TECHNOLOGY OF A WORLD LEADER 6X-70.2 - 6X-140.2 - 6X-170.2 - 6X-205.2 - 6X-270.2 - 6X-315 - 6X-400

.2 ROBOTS ARE EQUIPPED WITH A NEW COMPACT CONTROL CABINET



·6X-70.2— 6X-70.2 L — 6X-140.2 — 6X-170.2 — 6X-205.2 L -

Mold clamping force - Indication metric Ton	old clamping force - Indication metric Ton 20 - 200		80 - 200
	22 - 220		88 - 220
Version	6X-70.2	6X-70.2 L	6X-140.2
Maximum load (kg)	8	7	12
Nominal load (kg)	8	7	12
Radius of action (mm)	727	927	1440
Repeatability (ISO9283)	+/- 0,02	+/- 0,03	+/- 0,08
Protection category (*wrist)	IP67		IP54/IP67
Work zone (°) / Max speed (°/s)			
Axis 1	+/-170 455	+/-170 375	+/-170 260
Axis 2	-65/+145 385	-65/+145 315	-90/+155 230
Axis 3	-113/+255 520	-116/+255 410	-85/+155 260
Axis 4	+/-190 550		+/-200 470
Axis 5	+/-135 550		+/-150 470
Axis 6	+/-360 1000		+/-455 700
Type of installation			
Side Entry Ground	✓		✓
Side Entry Ceiling (1)	✓		✓
Top Entry (on IMM's fixed plate)			
Floor-standing control cabinet	✓		✓
Path tracking	V	,	✓
VISUAL 3 control system		,	1

6X-70.2

6X-140.2

(1) Contact Sepro

(2) Correspondance
Yaskawa axis
Axis 1 = S
Axis 2 = L
Axis 3 = U
Axis 4 = R
Axis 5 = B
Axis 6 = T



The small 6-axis robots (6X-70, 6X-140 & 6X-170) ideally combine quality and durability at the best price to satisfy the requirements of general automobile applications.

The large-sized arms (from 6X-205 to 6X-400) are specially adapted to offer a large work envelope and wide radius of action for IMMs up to 5000 tonnes.

They can be mounted either on the IMM platen to save floor space, or next to the IMM on the floor, to work with the peripherals.

The slender architecture of the end of arm, combined with powerful motors make Yaskawa-Motoman robots highly adapted to handle large EOATs inside the molds.



6X-270.2 - 6X-270.2 L - 6X-315

6X-400


6X-170.2	6X-205.2	6X-270.2	6X-315	6X-400
150 - 500	500 - 1000	800 - 2000	1000 - 2000	1500 - 5000
165 - 551	551 - 1433	882 - 2204	1102 - 2204	1653 - 5512
6X-170.2	6X-205.2 6X-205.2 L	6X-270.2 6X-270.2 L	6X-315	6X-400
25	50 35	180 120	165	120
25	50 35	180 120	165	120
1730	2061 2538	2702 3058	3140	4004
+/-0,06	+/-0,07	+/-0,02	+/-0,2	+/-0,2
IP54 / IP67	IP54 / IP67	IP54 / IP67	IP54 / IP67	IP54 / IP67
+/-180 210	+/-180 180	+/-180 125	+/-180 105	+/-180 90
-105/+155 210	-90/+135 178 -90/+135 140	-60/+76 115	-130/+80 105	-130/+80 85
-86/+160 265	-80/+206 178	-86/+90 l 125	-112/+208 105	-107/+190 85
+/-200 420	+/-360 250	+/-360 182	+/-360 l 175	+/-360 175
+/-150 420	+/-125 250	+/-130 1 <i>75</i>	+/-130 150	+/-130 150
+/-455 885	+/-360 360	+/-360 265	+/-360 240	+/-360 240
✓	✓	✓	✓	✓
✓	✓			
	✓		✓	✓
✓	✓	✓	✓	✓
✓	✓	✓	✓	√
✓	✓	✓	✓	✓



INSTALLATION ADAPTED TO YOUR SPECIFIC NEEDS


INSTALLATION ON THE IMM'S FIXED PLATEN - TOP ENTRY

- O No floor area is occupied by the robot
- O Enables IMM operation with the doors closed




CEILING INSTALLATION - SIDE ENTRY

- Very compact installation integrated in the IMM
- O Laminar flow above the mold and easy to install



FLOOR INSTALLATION - SIDE ENTRY

 Wide work zone for the robot, near the floor for serving the peripheral units.



WHY CHOOSE SEPRO?

- Sepro Group is among the top 2 manufacturers of 3-axis robots and is a global integrator in 6-axis robot
- Main supplier in the Automotive Industry in Europe and the USA global leader for IMMs over 800T
- A full line of robots from 3 to 6 axis with one unique and user-friendly control
- Over 20 000 installations worldwide